

Technical sheet

WENDELBO



Kite / Speaking with confidence

Opposites attract in the modular Kite design in which a sturdy and encasing exterior of upholstered panels, mimicking the planes of a kite, courts a soft, inviting inner. The result is a sofa that speaks with confidence, rather than loudly.

DESIGNER

Jonas Wagell

CATEGORY Modular sofas

TEST

EN 16139

ASSEMBLY

Assembled upon receipt

LEGS

Black stained, dark brown stained, or light oak



STRUCTURE INTERIOR

Frame made of solid wood, MDF and steel with webbing spring system

STRUCTURE PADDING

High-resilient, variable density, polyurethane foam with dacron padding

COVER

Removable back, seat and side cover. Frame is fixed.

STANDARD VERSION

Seat cushion: High-resilient, variable density, polyurethane foam with 50/50 feathers and ball fibre top in a downproof cambric divided into channels

Back cushion: 50/50 feathers and ball fibre top in a downproof cambric divided into channels

CONTRACT VERSION (OPTIONAL)

Seat and back cushion: High-resilient foam with dacron padding

Same price as standard version

MAINTENANCE

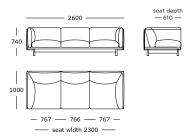
Loose seat- and back cushions, or filling with down and feathers, should be patted down regularly to maintain their shape. Cushions and scatters should be shaken and fluffed up regularly to maintain their shape. To ensure the longevity of your product, please follow our care and maintenance guides. All guides can be downloaded at wendelbo. com/care

WARRANTY

5 years

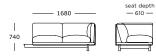
Module 1

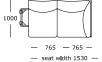






Side module, right arm









Chaise long, left arm

Module 7

seat width 910

Module 2

- 2080

— seat width 1780 —

2 seater

740

1000

1600



seat depth — 610 —

Chaise long, right arm





Module 3

— 1000 —

______ seat width 700

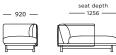
Module 8

Chair

740

1000

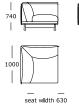
seat width 910





seat depth

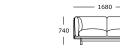
- 610 -



Module 9

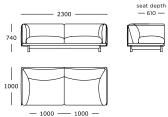
2.5 seater

Corner



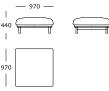
1000

Module 10 Stool



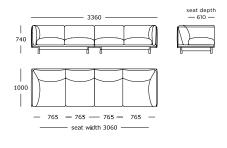
— seat width 2000 —

440 970



Module 11

4 seater



Module 4

seat depth — 610 —

Module 5 Side module, left arm

seat depth — 610 —



Configuration 1

Modules 7 + 6

Configuration 2 Modules 5 + 4 + 6

